

# Annual Report 2015-2016





### **TABLE OF CONTENTS**

Introduction	2
Governance and Administration	3
Project Summaries	4
Finances	14
Organizational Structure	17

Appendix A – Financial Summary

#### Introduction

The 2015-2016 fiscal year was the second year that the Fundy Model Forest (FMF) has been without secured core funding. The challenge for the organization, was and is, to ensure the support structures in the organization survive as well as carrying out projects that are meaningful to the partners. It is a big challenge and this past year the FMF has made significant steps to reduce the overhead, diversify funding sources and still do work that is within the objectives.

Over the past year the FMF has focused on:

- Ensuring efficient administration of the funding and programs associated with the FMF,
- Sought alternative funding sources and secured funding to operate for the next two or more years,
- Deliver projects that contribute to the knowledge and education of our partners,
- Supported partners in the delivery of projects relevant to their organizations.



# Governance and Administration

#### Purpose:

One of the assets of the Fundy Model Forest (FMF) is its governance, administration and financial oversight. Organizations investing in the FMF can be assured that the funds are allocated to the appropriate projects and activities and that reporting on those expenditures is transparent.

#### Deliverables:

The deliverables included:

- Workplan and Annual Reports
- > BOD, Executive and partnership meetings, meeting minutes and agendas
- Monthly financial summaries
- Project and financial management on behalf of FMF partners
- Project proposals interim and final reporting
- Administration of all activities associated with the organization

#### **Budget Summary:**

Expenses	Cash	In-kind	Total
Rent	\$913	\$0	\$913
Salaries - Benefits and Levies	\$43213	\$0	\$43,213
Travel (Administration)	\$816	\$0	\$816
Office Expenses (Consumables and equipment)	\$5,549	\$0	\$5,549
Insurance	\$3465	\$0	\$3,465
FMF Governance	\$0	\$4,275	\$4,275
total	\$53,955	\$4,275	\$58,231



# Programs Community Capacity

### 1 Communications and Outreach

#### Description:

With the changes that have taken place in the FMF over the past 2 years, it has been critical to keep the organization visible to our partners and the public. Through the News Clipping service and our outreach and education events, the FMF has remained highly visible and relevant in the New Brunswick forest sector. Our audience continues to grow through social media and other communication tools.

#### Deliverables:

- Newspaper Clipping
- Updates through social media: the FMF Facebook page
- > A new FMF website
- Liaison with partner organizations
- Education and outreach projects

#### **Budget Summary:**

Cash Inkind Total Budget

**FMF Partners** 

\$3,217 \$0 \$3,217





## 2 Spruce Budworm Communications

#### Description:

There is a looming Spruce Budworm infestation under way in Quebec. The infestation is moving south and has entered the northern fringes of New Brunswick. The pest will likely begin to move south in the next few seasons. On February 2th, 2014, the FMF, in partnership with the Association of Registered Professional Foresters of New Brunswick, hosted a workshop focused on the current knowledge, status and potential treatments to minimize the damage to New Brunswick forests by Spruce Budworm.

#### Deliverables:


- Public Spruce Budworm Technical Workshop
- Outreach literature and information
- Technical session for Marketing Boards
- Decision Support System App

#### Partners:

- I. Government of New Brunswick
- II. Forest Protection Limited
- III. University of New Brunswick
- IV. Canadian Forest Service
- V. Forest sector

#### **Budget Summary:**

Cash	Inkind	Total Budget
Forest Protection Limited		
\$88,563	\$0	\$88,563





### 3 Tree Canada

#### Description:

Fundy Model Forest is the representative for Tree Canada in the Province of New Brunswick. The FMF coordinates events, provides information to potential funding recipients, attends recognition events, provides over-site and reporting and, coordinates projects.

Deliverables: Partners:

Reports, recognition events,
I. Tree Canada

information to potential participants II. Local Organizations

**Budget Summary:** 

Cash Inkind Total Budget

Tree Canada

\$3,557 \$0 \$3,557

# 4 Envirothon Workshop

#### Description:

The FMF partnered with Science East to host a workshop for competitors in the New Brunswick Envirothon competition. 40 students and teachers participated in the workshop held at Elmhurst Outdoors. Presentation topics included: mensuration, ecology, forest management and local food.

Deliverables: Partners:

Workshop
I. CFS

II. Science East

Budget Summary:

Cash Inkind Total Budget

NB Wildlife Trust Fund

\$1, 875 CFS - \$500 \$4,534

FMF Partnership Science East - \$500 \$159 UNB - \$1,250

**Ducks Unlimited -**

\$250

Total - \$2,500



# **Knowledge Mobilization**

# 5 Watershed Restoration Training For Inner Bay Of Fundy Salmon Forum

#### Description:

There was and is a, need to coordinate the delivery of technical transfer in the Non-Governmental. However, this past fiscal year, the project was not funded and no additional outside funding was found.

#### Deliverables: Partners:

The Save the Inner Bay of Fundy Salmon Facebook page was maintained l. N/A

#### **Budget Summary:**

Cash Inkind Total Budget \$0 \$0 \$0





# **6 Woodlot Forest Management Planning**

Description:

The FMF has partnered with the Southern New Brunswick Wood Cooperative to carry out woodlot management planning for owners in Southern New Brunswick.

Deliverables: Partners:

Woodlot Owner outreach
I. SNB

Woodlot management plans
II. NB Woodlot Owners

**Budget Summary:** 

Cash Inkind Total Budget

SNB

\$4,804 \$0 \$4,804



# 7 Indonesia Model Forest Development

#### Description:

The FMF partnered with the Canadian Model Forest Network to host workshops in Yogyakarta Indonesia. The workshops focused on the development of Model Forests the local area.

#### Deliverables: Partners:

Workshops, meetings,	l.	CMFN
presentations, field trips and	II.	IMFN
networking	III.	CIDA

#### **Budget Summary:**

Cash	Inkind	Total Budget
CMFN		
\$1,958	\$0	\$1,958





# Research and Monitoring

# 8 Capturing the Diversity of Unique New Brunswick Butternut Populations

#### Description:

Butternut Canker, a pervasive tree disease, has infected many stands of butternut in New Brunswick. In the past year genetic analysis was conducted and it indicated that the population is unique and should be saved. Over the past year, genetic testing indicated that the population of Butternut in New Brunswick is unique. The project was put on hold while further analysis is conducted.

#### Deliverables:

#### Partners:

Protocols for the archiving of butternut nuts or scions I. CFS

II. NB DNR

III. Wildlife Trust Fund

#### **Budget Summary:**

Cash Inkind Total Budget

**NB WTF** 

\$2,647 \$0 \$2,647





# **Hayward Brook Re-survey**

#### Description:

The FMF partnered with the UNBSJ and U de M to re-measure bryophyte and aquatic plots created in the 1990's. The purpose of the project is to track changes in aquatic and bryophyte communities as the adjacent forest ages post-harvest.

#### Deliverables:

- Data collection and analysis
- Preliminary Reports on results of bryophyte and aquatics
- Reporting to funders

#### Partners:

- UNBSJ Ι.
- II. U de M
- III. Sustainable Forestry Initiative
- New Brunswick Environmental Trust IV. Fund
- ٧. J.D. Irving Ltd
- **Province of New Brunswick** VI.

#### **Budget Summary:**

Cash	Inkind	Total I
NB Environmental Trust	UNBSJ	
Fund	\$2,000	\$84,32
\$20,000	U de M	
NB One Job Pledge	\$2,000	
\$4,500		
SFI Environment Fund		
\$20,655		
NB WTF		
\$8000		
Environment Canada		
\$32,395		
Total \$85,550		

Budget

28



## 10 City of Moncton – Green Algae Project

#### Description:

Over the past decade, blue-green algae has become a problem in the City of Moncton reservoir. The city has partnered with the University of Moncton, Crandal University, University of New Brunswick, Department of Environment, Department of Health and local landowners to work together on a plan to mitigate the occurrence of algae. In addition to the research, the City is monitoring and posting results so the public has information about its impact.

#### Deliverables:

- Research into methods to mitigate the impact of algae to the watershed
- Data and information about algae levels
- Outreach and education for the public

#### Partners:

- I. City of Moncton
- II. University of Moncton
- III. Environmental Trust Fund
- IV. Crandal University
- V. University of New Brunswick
- VI. Government of New Brunswick

#### Budget Summary:

Cash	Inkind	Total Budget
City of Moncton		
\$26,004	\$0	\$26,004





# **Financial Summary**

Table 1 presents the financial statement for the 2015-2016 fiscal year. A full financial report can be found in Appendix A.

Table 1: Summary of expenditures for April 1, 2015 to March 31, 2016

Table 1: Summary of expenditures for	April 1, 2013 to 1	viai Cii 31, 20	10	
Revenue				
Beginning Balance	\$123,897			
Other Income	\$218,606			
Total Funding	\$342,503			
		FMF		
Expenses	<b>External Cash</b>	Cash	In-kind	Total
Rent	\$913	\$0	\$0	\$913
Salaries - Benefits and Levies	\$4,3533	\$38,859	\$0	\$43,213
Travel (Administration)	\$816	\$0	\$0	\$816
Office Expenses (Consumables and				
equipment)	\$4,800	\$0	\$0	\$4,800
Insurance	\$3 <i>,</i> 465	\$0	\$0	\$3,465
FMF Governance	\$750	\$0	\$4,275	\$4,750
Subtotal	\$15,097	\$38,859	\$4,275	\$58,231
Community Capacity				
Communications and Outreach	\$0	\$3,217	\$0	\$3,217
Spruce Budworm Communications	\$70,402	\$0	\$0	\$70,402
Tree Canada	\$3 <i>,</i> 557	\$0	\$0	\$3,557
Envirothon Workshop	\$2,034	\$0	\$2,500	\$4,534
Subtotal	\$75,993	\$3,217	\$2,500	\$81,710
Activity Area – Knowledge Mobilization				
Watershed Restoration Training for Inner				
Bay of Fundy Salmon Forum	\$0	\$0	\$0	\$0
Woodlot Forest Management Plans	\$4,804	\$0	\$0	\$4,804
Indonesia Model Forest Development	\$1,711	\$0	\$0	\$1,711
Subtotal	\$6,515	\$0	\$0	\$6,515



Expenses	External Funding	FMF Cash	In-kind	Total
Activity Area – Research and Monitoring				
Capturing the Diversity of Unique				
New Brunswick Butternut Populations	\$2,647	\$0	\$0	\$2,647
Hayward Brook Re-survey	\$84,328	\$0	\$4,000	\$88,328
City of Moncton – Green Algae Project	\$26,004	\$0	\$0	\$26,004
Subtotal	\$112,979	\$0	\$4,000	\$116,979
Total	\$210,584	\$42,076	\$10,775	\$263,435
Excess Revenue over Expenditures		\$81,82	21	



#### **Inkind Contributions**

Table 2 describes the inkind contributions by organization.

Table 2: Summary of leveraged and in-kind funding from partner organizations

INKIND	April 1, 2014 to March 31, 2015		
Contributor	Cash	Total	
Canadian Forest Service	\$0	\$500	\$500
City of Moncton	\$26,004	\$0	\$26,004
Conservation Council of New Brunswick	\$0	\$750	\$750
Elmhurst Outdoors	\$0	\$400	\$400
Environment Canada	\$32,395	\$0	\$32,395
FMF Partnership	\$42,076	\$0	\$42,076
Fundy National Park	\$0	\$250	\$250
J.D. Irving Ltd	\$0	\$500	\$500
New Brunswick Department of Natural Resources	\$0	\$0	\$0
Southern New Brunswick Wood Cooperative	\$4,804	\$750	\$5,554
U de M	\$0	\$2,000	\$2,000
UNB	\$0	\$2,000	\$2,000
UNBSJ	\$0	\$2,750	\$2,750
Village of Petitecodiac	\$0	\$750	\$750
Subtotal - Partners	\$105,279	\$10,650	\$115,929
Non-partner Organizations			
Canadian Model Forest Network	\$1,958	\$0	\$1,958
Forest Protection Limited	\$88,563	\$0	\$88,563
Individual Members	\$0	\$0	\$0
New Brunswick WildlifeTrust Fund	\$12,522	\$0	\$12,522
New Brunswick Environmental Trust Fund	\$20,000	\$0	\$20,000
New Brunswick One Job Pledge	\$4,500	\$0	\$4,500
Sustainable Forestry Initiative	\$19,433	\$0	\$19,433
Tree Canada	\$3,557	\$0	\$3,557
Subtotal - Non-partners Organizations	\$150,533	<b>\$0</b>	\$150,533
Total	\$255,812	\$10,650	\$266,462



# **Organizational Structure**

### **Board of Directors**

Individual representatives on the FMF Board of Directors are senior members of their organizations. The Board of Directors facilitates the application of FMF. Listed below are members of the Board for the 2013/2014 fiscal year.

Mr. Jamie Floyd Ms. Heather Hawker Vacant SNB Wood Cooperative Ltd. NB Department of City of Moncton **Environment and Local** 

Government

Mr. Ken Hardie Dr. Shawn Dalton Mr. Anthony Hourihan **NB** Federation of Woodlot Washademoak J.D. Irving, Limited **Owners Environmentalists** 

Dr. Ron Smith Mr. Willard Mallory Mr. Jerry Gogan Village of Petitcodiac Canadian Institute of Forestry

Sussex Fish and Game

Mrs. Moranda van Geest

Association

Dr. Kate Frego

Dr. Alyre Chiasson Vacant

University of New Brunswick Université de Moncton Indian and Northern Affairs Saint John Canada

Ms. Stephanie Coburn Mr. Gig Keirstead Conservation Council of New Anglophone South School Elgin Eco Association Brunswick District

Mr. Paul Chamberland Mr. Jerry Gogan Vacant **Red Bank First Nation** Petitcodiac Sportsman's Club **Environment Canada** 

Mr. Edouard Daigle Mr. Mark Thorne Ms. Anna Hollaway

Town of Sussex **Fundy Environmental Action Fundy National Park** 

Group

Technology

Vacant Vacant Vacant NB Department of Natural **Eel Ground First Nation** Fisheries and Oceans Canada

Resources

Vacant Mr. Robert Whitney Mr. Bernie Daigle Maritime School of Forest Canadian Forest Service Atlantic Society of Fish and Wildlife Biologists



Dr. Graham Forbes Vacant Vacant
Greater Fundy Ecosystem K.C. Irving Chair in INFOR Inc.

Research Group Sustainable Development

Vacant Dr. Dave MacLean

Sussex and District Chamber University of New Brunswick

of Commerce FOREM

**Supporting Organizations** 

OrganizationRepresentativeNB Federation of NaturalistsMr. Gart BishopREMSOFTMr. Doug JonesNova Forest AllianceMr. Jorge Beylor

#### **Fundy Model Forest Officers**

Officers of the company, elected by the Board are:

President Dr. Dave MacLean, UNB Faculty of Forestry

and Environmental Management

Vice-President Mr. Edouard Daigle, Fundy National Park

Secretary Ms. Amanda Pieroway, Fundy Model Forest Clerk of the corporation, custodian of the seal and maintains all votes and minutes

Treasurer Ms. Amanda Pieroway, Fundy Model Forest

Custody of all funds and maintains full and accurate records of accounts

#### **Executive Committee**

The Executive Committee is comprised of the following:

President Dr. Dave MacLean General Manager (non-voting) Mr. Nairn Hay

Secretary (non-voting) Ms. Amanda Pieroway
One seat from Natural Resources Canada (Ex-officio) Mr. John Henderson

Four Landowner Seats

J. D. Irving, Limited. Mr. Anthony Hourihan
Fundy National Park Mr. Edouard Daigle
SNB Wood Cooperative Mr. Jamie Floyd

NB Department of Natural Resources Vacant



Five Elected sector representatives

Education Mr. Gig Keirstead Environmental Ms. Stephanie Coburn

Public at Large Mr. Jerry Gogan Research Dr. Kate Frego

First Nations Vacant

#### **Administration**

Dr. Dave MacLean, Faculty of Forestry and Environmental Management at the University of New Brunswick, is the Chair and President of the FMF.

The FMF office staff consists of:

Nairn Hay, General Manager;

Phone: (506)432-7575

Email: Nairn@fundymodelforest.net

Amanda Pieroway, Office Administrator,

Phone: (506) 944-0393

Email: Amanda@fundymodelforest.net



Appendix A

Financial Summary



The following financial statements are unaudited and were prepared by Nairn Hay of Fundy Model Forest Inc.

#### Fundy Model Forest Inc.

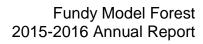
### March 31, 2016

Contents Statement of Financial Position	Page 22
Statements of Income and Balance Fundy Model Forest Fund	23
Statement of Cash Flow	24
Notes of Financial Statements	24
Schedules of Details of Expenses	27



# Fundy Model Forest Inc. Statement of Financial Position (Unaudited) March 31, 2015

		2016	2015
	Assets		
Current Assets			
Cash		\$48,140	\$58,267
Accounts Receivable		41,705	68,966
Prepaids		657	<u>81</u>
		\$90,502	\$127,314
	Liabilities and Net Assets		
Current Liabilities	1.10 1.110.1	47.570	4= 0.40
Accounts payable and accru	ed liabilities	\$7,570	\$5,940
Deferred revenue		0	0
		<u>\$7,570</u>	<u>\$5,940</u>
Net Assets			
Fund Balance, Fundy Model	Forest	\$82,935	\$121 <u>,</u> 374
		\$82,932	\$121,374
Approved on behalf of the box	ard:		
	Director		
	Director		





# Fundy Model Forest Inc. Statement of Income and Fund Balance (Unaudited) March 31, 2016

	Actual 2015	Actual 2015	Budget 2016
Revenue			
Income	\$ <u>210,584</u>	\$244,296	\$217,806
	\$210,584	\$244,296	\$217,806
Program Expenses			
Education and Communications	\$3,217	\$2,002	\$3,217
Projects	195,488	213,644	204,891
Working Group Support	<u>750</u>	310	<u>750</u>
	\$199,455	\$215,946	\$208,858
Administrative Expenses			
Salaries and Fringe Benefits	\$43,213	\$39,016	\$35,000
Travel and Training	816	642	900
Miscellaneous	16	905	16
Office Expenses	<u>9,160</u>	9031	9,152
	\$53,205	\$48,689	\$45,068
Total Expenses	\$252,660	\$264,635	\$253,926
(Deficiency) Excess of Revenue over Expenses	\$(42,076)	\$(20,339)	\$(36,120)
Fundy Model Forest Fund Balance Beginning of year	\$123,897	\$144,337	\$123,897
Fundy Model Forest Fund Balance End of year	\$81,821	\$123,998	\$87,777

Fundy Model Forest Inc.



### Statement of Cash Flows (Unaudited) March 31, 2016

	20	16	201	L5
Cash Provided By (Used In)				
Operating Activity Working capital from operations Excess Revenue over Expenditures	\$(42,	.076)	\$(20	,339)
Net change in non-cash working capital balances: Accounts Receivable Accounts Payable and Accrued Liabilities Prepaid Expenses Deferred Revenue	\$27,261 630 (3,258) 0		\$(34,932) 3,649 (3,258) 0 (60,342)	
Financing Activities	\$	0	\$	0
Investing Activities	\$	0	\$	0
Increase (Decrease) in Cash	\$ 10,127		\$ (60	0,342)
Cash, beginning of year	\$ 58	,267	\$ 11	8,609
Cash, end of year	\$ 48	,140	\$58,	267



# Fundy Model Forest Inc. Notes to Financial Statements (Unaudited) March 31, 2015

#### Accounts Receivable

	2016	2015
NB Wildlife Council	\$0	\$625
Workforce Expansion	\$0	\$1,500
NB Wildlife Council	\$0	\$625
Workforce Expansion	\$0	\$1,500
NB WTF – Final Payment	\$4,000	\$625
NB ETF – Hayward Brook	\$2000	\$0
Environment Canada – Hayward		
Brook	<b>\$3,250</b>	\$0
Forest Protection Limited	\$25,678	\$55,874
ARPFNB	\$0	\$3,509
Southern NB Wood Cooperative	\$0	\$2,554
Sustainable Forestry Initiative	\$5,000	\$5,000
HST refundable	\$977	\$1,905
Accounts Receivable	<u>\$40,728</u>	<u>\$68,966</u>

#### **Bank Indebtedness**

The FMF has a revolving line of credit with Royal Bank of Canada, bearing interest at prime plus 2.4% and limited to \$45,000.



# Fundy Model Forest Inc. Notes to Financial Statements (Unaudited) March 31, 2016

### **Payables and Accruals**

	2016	2015
Trade payables	\$5,725	\$ 81
Holdbacks on projects	0	0
Wages payable	1,845	5,859
Audit accrual	0	0
	\$ 7,570	\$ 5940



# Fundy Model Forest Inc. Details of Expenses (Unaudited) March 31, 2016

#### Education and Communications – Schedule 1

	Actual	Actual	Budget	
	2016	2015	2016	
Communication Coordinator Salary	<b>\$0</b>	\$0	\$0	
Communication – Media, Website, Translation	3,217	2,002	3,217	
Educational Materials and Activities	0	0	0	
Media (Video, Radio, Print, Ads, Etc.)	0	0	0	
Web Site (Maintenance, Hosting and Upgrades)	0	0	0	
Translation	0	0	0	
Travel	0	0	0	
Special Events/Public Tours	0	0	0	
	\$ 3,217	\$2,002	\$ 3,217	



# Fundy Model Forest Inc. Details of Expenses (Unaudited) March 31, 2016

Projects – Schedule 2

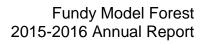
Trojects Stricture 2	Actual	Actual	Dudgot
	Actual	Actual	Budget
	2016	2015	2016
Capturing the Diversity of NB			
Unique Butternut Populations	\$2,647	\$330	\$2,647
City of Moncton – Blue Green			
Algae	\$26,004	\$49,511	\$26,004
Outdoor Education	\$2,034	\$1,958	\$1,875
Inner Bay of Fundy Salmon	\$0	\$13,404	\$0
CMFN - Indonesia	\$1,711	\$1,074	\$1,711
Tree Canada	\$3,557	\$2,181	\$3,557
Hayward Brook – Tim and			
Expenses	\$84,328	\$49,692	\$85,550
Biodiversity Thresholds and			
Targets for the Conservation of			
Old Forests in New Brunswick	\$0	\$8,605	\$0
SNB Forest Management Plans	\$4,804	\$2,554	\$4,804
Urban Forest Workshop	\$0	\$5,967	\$0
Spruce Budworm Woodlot			
Communication	\$70,402	\$78,367	\$70,743
	\$195,488	\$213,644	\$204,891



# Fundy Model Forest Inc. Details of Expenses (Unaudited) March 31, 2016

Working Group Support – Schedule 3

	Actual	Actual	Budget
	2016	2015	2016
FMF Meetings	\$ 750	\$300	\$750
	\$ <b>750</b>	\$300	\$750





# Fundy Model Forest Inc. Details of Expenses (Unaudited) March 31, 2016

#### Administrative Expenses – Schedule 4

	Actual 2016	Actual 2015	<b>Budget</b> 2016
Administrative Expenses			
Salaries and Fringe Benefits	\$43,213	\$ 39,016	\$35,000
	43,213	39,016	35,000
Travel and Training Travel Expenses (all requirements)	<u>816</u>	642	900
Miscellaneous Audit Fees Liability Insurance Bank Charges Miscellaneous	3,465 359 <u>16</u> 3,840	3,370 447 0 3,817	3,465 400 16 3,881
Office Expenses Office Supplies Rent and maintenance (office and storage) Office equipment and maintenance Telephone Postage and Courier Subscriptions and memberships	869 913 1,150 1,601 186 <u>939</u> 5,338	642 914 1,150 1,641 251 600 5,214	800 913 900 1,544 200 930 5,287
Total Administrative Expenses	\$53,205	\$48,698	\$45,068