

# Annual Report 2016-2017





# **TABLE OF CONTENTS**

Introduction	2
Governance and Administration	3
Project Summaries	4
Finances	11
Organizational Structure	14

Appendix A – Financial Summary



### Introduction

The 2016-2017 fiscal year was the third year that the Fundy Model Forest (FMF) has been without secured core funding. The challenge for the organization, was and is, to ensure the support structures in the organization survive as well as carrying out projects that are meaningful to the partners. It is a big challenge and this past year the FMF has made significant steps to reduce the overhead, diversify funding sources and still do work that is within our objectives.

Over the past year the FMF has focused on:

- Ensuring efficient administration of the funding and programs associated with the FMF,
- Sought alternative funding sources and secured funding to operate for the next two or more years,
- Deliver projects that contribute to the knowledge and education of our partners,
- Supported partners in the delivery of projects relevant to their organizations.



# Governance and Administration

#### Purpose:

One of the assets of the Fundy Model Forest (FMF) is its governance, administration and financial oversight. Organizations investing in the FMF can be assured that the funds are allocated to the appropriate projects and activities and that reporting on those expenditures is transparent.

#### Deliverables:

#### The deliverables included:

- Workplan and Annual Reports
- > BOD, Executive and partnership meetings, meeting minutes and agendas
- Monthly financial summaries
- Project and financial management on behalf of FMF partners
- Project proposals interim and final reporting
- Administration of all activities associated with the organization

#### **Budget Summary:**

Expenses	Cash	In-kind	Total
Rent	\$47	\$0	\$47
Salaries - Benefits and Levies	\$38,876	\$0	\$38,876
Travel (Administration)	\$1,114	\$0	\$1,114
Office Expenses (Consumables and equipment)	\$6,468	\$0	\$5.781
Insurance	\$3,658	\$0	\$3,658
FMF Governance	\$0	\$3,875	\$3,875
total	\$50,163	\$3,875	\$54,038



# Programs Community Capacity

# 1 Communications and Outreach

### Description:

With the changes that have taken place in the FMF over the past 2 years, it has been critical to keep the organization visible to our partners and the public. Through the News Clipping service and our outreach and education events, the FMF has remained highly visible and relevant in the New Brunswick forest sector. Our audience continues to grow through social media and other communication tools.

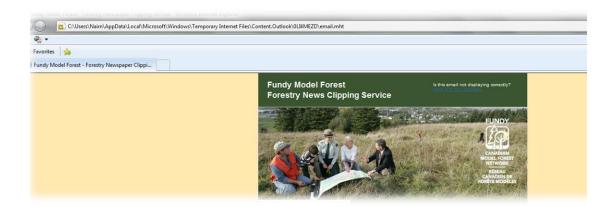
#### Deliverables:

- Newspaper Clipping
- Updates through social media: the FMF Facebook page
- Liaison with partner organizations
- Education and outreach projects

#### **Budget Summary:**

Cash Inkind Total Budget FMF Partners

\$383 \$0 \$383





# 2 Spruce Budworm Communications

#### Description:

There is a looming Spruce Budworm infestation under way in Quebec. The infestation is moving south and has entered the northern fringes of New Brunswick. The pest will likely begin to move south in the next few seasons. The FMF has been the liaison between the woodlot community, the public and the Healthy Forest Partnership (the partnership conducting the research).

#### Deliverables:

- Public Spruce Budworm Technical Workshops
- Outreach literature and information
- Technical sessions for Marketing Boards
- Decision Support System App

#### Partners:

- I. Government of New Brunswick
- II. Forest Protection Limited
- III. University of New Brunswick
- IV. Canadian Forest Service
- V. Forest sector

### **Budget Summary:**

Cash	Inkind	Total Budget
Forest Protection Limited		
\$84,887	\$0	\$84,887





# 3 Tree Canada

### Description:

Fundy Model Forest is the representative for Tree Canada in the Province of New Brunswick. The FMF coordinates events, provides information to potential funding recipients, attends recognition events, provides over-site and reporting and, coordinates projects.

Deliverables: Partners:

Reports, recognition events, I. Tree Canada

information to potential participants II. Local Organizations

**Budget Summary:** 

Cash Inkind Total Budget

Tree Canada

\$3,050 \$0 \$3,050

# 4 Envirothon Workshop

#### Description:

The FMF partnered with Science East to host a workshop for competitors in the New Brunswick Envirothon competition. Due to timing of team development and the competition, the workshop was postponed until April, 2017

Deliverables: Partners:

Workshop
I. CFS

II. Science East

Budget Summary:

Cash Inkind Total Budget

NB Wildlife Trust Fund

\$0

FMF Partnership

\$0



# 5 Deer oh Deer Outdoor Experiential Program

#### Description:

The FMF partnered with Elmhurst Outdoors to develop and host outdoor experiential activities centered on deer. The curriculum focused on grade 4 children. The workshops taught basic ecology, biology and stewardship with a specific focus on deer populations. Six workshops were hosted with 200 students and teachers participating.

Deliverables: Partners:

Workshop
I. Elmhurst Outdoors

II. Wildlife Trust Fund

**Budget Summary:** 

Cash Inkind Total Budget
NB Wildlife Trust Fund Elmhurst Outdoors \$4,403

\$2,903 \$1,500

# 6 Greater Fundy Search and Rescue Infrastructure and Capacity Building

### Description:

The FMF partnered with Greater Fundy Search and Rescue, Fundy National Park and Public Safety Canada to develop build infrastructure and capacity for search and rescue in the Fundy region. The FMF provided financial and project management support for the project. The current year was year one of three.

Deliverables: Partners:

Financial management
I. Greater Fundy Search and Rescue

Project management
II. Fundy National Park

Reports and financial summaries
III. Public Safety Canada

**Budget Summary:** 

Cash Inkind Total Budget
Public Safety Canada Various partners \$232,062

\$141,846 \$90,216



# **Knowledge Mobilization**

# 7 Watershed Restoration Training For Inner Bay Of Fundy Salmon Forum

#### Description:

To fill the need for technical transfer, networking and strategic planning, a workshop was hosted on February 15, 2017 in Sackville, New Brunswick. The workshop was cohosted by the Atlantic Salmon Federation, the Provincial Salmon Councils and organized by the FMF. Fifty participants attended the workshop. The workshop was partially funded by the Habitat Stewardship Program at Environment Canada.

#### Deliverables:

### The Save the Inner Bay of Fundy Salmon Facebook page was maintained

### **Budget Summary:**

Cash Inkind \$4,829 \$11,580

#### Partners:

- I. Atlantic Salmon Federation
- II. Provincial Salmon Councils
- III. Environment Canada

Total Budget \$16,409





# **8 Woodlot Forest Management Planning**

Description:

The FMF has partnered with the Southern New Brunswick Wood Cooperative to develop a proposal for the sale of carbon from New Brunswick private forests. The proposal was submitted to the NB Environmental Trust fund.

Deliverables: Partners:

Carbon focused project proposal I. SNB

**Budget Summary:** 

Cash Inkind Total Budget

SNB

\$300 \$0 \$300

### 9 Greenest Workforce Website Rollout

Description:

The FMF partnered with the Canadian Model Forest Network to roll out the Forest Products Association of Canada's Greenest Workforce website. Staff from the FMF contact Human Resource representatives from New Brunswick forest companies and presented to classes a local universities and colleges.

Deliverables: Partners:

WorkshopsOutreachI. CMFNFPAC

**Budget Summary:** 

Cash Inkind Total Budget CMFN \$1,200

\$1,200



# Research and Monitoring

# 8 Hayward Brook Re-survey

#### Description:

The FMF partnered with the UNBSJ and U de M to re-measure bryophyte and aquatic plots created in the 1990's. The purpose of the project is to track changes in aquatic and bryophyte communities as the adjacent forest ages post-harvest.

Deliverables: Partners:

Data collection and analysis
I. U de M

II. New Brunswick Environmental Trust

Fund

**Budget Summary:** 

Cash Inkind Total Budget

NB Environmental Trust U de M

Fund \$2,000 \$2,192

\$192



# **Financial Summary**

Table 1 presents the financial statement for the 2016-2017 fiscal year. A full financial report can be found in Appendix A.

Table 1: Summary of expenditures for April 1, 2016 to March 31, 2017

Table 1: Summary of expenditures for	April 1, 2016 to I	Viarch 31, 20	1/	
Revenue				
Beginning Balance	\$81,820			
Other Income	\$272,533			
Total Funding	\$354,353			
		FMF		
Expenses	<b>External Cash</b>	Cash	In-kind	Total
Rent	\$47	\$0	\$0	\$47
Salaries - Benefits and Levies	\$8,552	\$30,324	\$0	\$38,876
Travel (Administration)	\$1,114	\$0	\$0	\$1,114
Office Expenses (Consumables and				
equipment)	\$5,781	\$0	\$0	\$5,781
Insurance	\$3,658	\$0	\$0	\$3 <i>,</i> 658
FMF Governance	\$687	\$0	\$3,875	\$4,562
Subtotal	\$19,839	\$30,324	\$3,875	\$54,038
Community Capacity				
Communications and Outreach	\$383	\$0	\$0	\$383
Spruce Budworm Communications	\$84,887	\$0	\$0	\$84,887
Tree Canada	\$3,050	\$0	\$0	\$3,050
Envirothon Workshop	\$0	\$0	\$0	\$0
Deer oh Deer	\$2,903	\$0	\$1,500	\$4,403
Greater Fundy Search and Rescue Capacity	\$141,846	\$0	\$90,216	\$232,062
Subtotal	\$233,069	\$0	\$91,716	\$324,785
Activity Area – Knowledge Mobilization				
Watershed Restoration Training for Inner				
Bay of Fundy Salmon Forum	\$4,829	\$0	\$11,280	\$16,409
Woodlot Forest Management Plans	\$300	\$0	\$0	\$300
Greenest Workforce Rollout	\$1,200	\$0	\$0	\$1,200
Subtotal	\$6,329	\$0	\$11,280	\$17,909



Expenses	External Funding	FMF Cash	In-kind	Total
Activity Area – Research and Monitoring Hayward Brook Re-survey	\$192	\$0	\$2,000	\$2,192
Subtotal	\$192 <b>\$192</b>	\$0 <b>\$0</b>	\$2,000 <b>\$2,000</b>	\$2,192 <b>\$2,192</b>
Total	\$289,753	\$30,324	\$107,171	\$427,248
Excess Revenue over Expenditures		\$64,60	00	



Table 2 describes the inkind contributions by organization.

Table 2: Summary of leveraged and in-kind funding from partner organizations

INKIND	April 1, 2016 to March 31, 2017			
Contributor	Cash In-kind Tota			
Canadian Forest Service	\$0	\$500	\$500	
Conservation Council of New Brunswick	\$0	\$500	\$500	
Elmhurst Outdoors	\$0	\$1,625	\$1,625	
Environment Canada	\$4,829	\$0	\$4,829	
FMF Partnership	\$30,324	\$3,875	\$34,199	
Fundy National Park	\$0	\$375	\$375	
J.D. Irving Ltd	\$0	\$500	\$500	
New Brunswick Department of Natural Resources	\$0	\$250	\$250	
New Brunswick Federation of Woodlot Owners	\$0	\$250	\$250	
Southern New Brunswick Wood Cooperative	\$300	\$375	\$675	
U de M	\$0	\$2,000	\$2,000	
UNB	\$0	\$625	\$625	
UNBSJ	\$0	\$375	\$375	
Village of Petitecodiac	\$0	\$625	\$625	
Subtotal - Partners	\$35,453	\$11,875	\$47,323	
Non-partner Organizations				
Canadian Model Forest Network	\$1,200	\$0	\$1,200	
Forest Protection Limited	\$90,885	\$0	\$90,885	
Individual Members	\$0	\$101,796	\$101,796	
New Brunswick WildlifeTrust Fund	\$2,903	\$0	\$2,903	
New Brunswick Environmental Trust Fund	\$192	\$0	\$192	
Public Safety	\$154,950	\$0	\$154,950	
Tree Canada	\$3,050	\$0	\$3,050	
Subtotal – Non-partners Organizations	\$253,180	\$101,796	\$354,976	
Total	\$288,633	\$113,671	\$402,304	



# **Organizational Structure**

# **Board of Directors**

Individual representatives on the FMF Board of Directors are senior members of their organizations. The Board of Directors facilitates the application of FMF. Listed below are members of the Board for the 2016/2017 fiscal year.

Mr. Jamie Floyd Ms. Heather Hawker Vacant SNB Wood Cooperative Ltd. NB Department of City of Moncton **Environment and Local** Government Ms. Susannah Banks Dr. Shawn Dalton Mr. Anthony Hourihan J.D. Irving, Limited NB Federation of Woodlot Washademoak **Environmentalists** Owners Dr. Ron Smith Mr. Willard Mallory Mr. Jerry Gogan Sussex Fish and Game Village of Petitcodiac Canadian Institute of Forestry Association Dr. Alyre Chiasson Vacant Dr. Kate Frego Université de Moncton Sussex and District Chamber University of New Brunswick Saint John of Commerce Mrs. Moranda van Geest Ms. Stephanie Coburn Mr. Gig Keirstead Conservation Council of New Anglophone South School Elgin Eco Association Brunswick District

Mr. Jerry Gogan Vacant Mr. Paul Chamberland Petitcodiac Sportsman's Club Red Bank First Nation Environment Canada

Mr. Edouard Daigle Mr. Mark Thorne Ms. Anna Hollaway
Fundy National Park Town of Sussex Fundy Environmental Action
Group

VacantVacantDr. Dave MacLeanNB Department of NaturalEel Ground First NationUniversity of New BrunswickResourcesFOREM

Vacant Mr. Robert Whitney Mr. Bernie Daigle
Atlantic Society of Fish and Maritime School of Forest Canadian Forest Service
Wildlife Biologists Technology



Dr. Graham Forbes Vacant

Greater Fundy Ecosystem K.C. Irving Chair in

Research Group Sustainable Development

**Supporting Organizations** 

OrganizationRepresentativeNB Federation of NaturalistsMr. Gart BishopREMSOFTMr. Doug Jones

#### **Fundy Model Forest Officers**

Officers of the company, elected by the Board are:

President Dr. Dave MacLean, UNB Faculty of Forestry

and Environmental Management

Vice-President Mr. Edouard Daigle, Fundy National Park

Secretary Ms. Amanda Pieroway, Fundy Model Forest

Clerk of the corporation, custodian of the seal and maintains all votes and minutes

Treasurer Ms. Amanda Pieroway, Fundy Model Forest

Custody of all funds and maintains full and accurate records of accounts

#### **Executive Committee**

The Executive Committee is comprised of the following:

President Dr. Dave MacLean General Manager (non-voting) Mr. Nairn Hay

Secretary (non-voting) Ms. Amanda Pieroway
One seat from Natural Resources Canada (Ex-officio) Mr. John Henderson

**Four Landowner Seats** 

J. D. Irving, Limited. Mr. Anthony Hourihan
Fundy National Park Mr. Edouard Daigle
SNB Wood Cooperative Mr. Jamie Floyd

NB Department of Natural Resources Vacant



Five Elected sector representatives

Education Mr. Gig Keirstead Environmental Ms. Stephanie Coburn

Public at Large Mr. Jerry Gogan Research Dr. Alyre Chiasson

First Nations Vacant

#### **Administration**

Dr. Dave MacLean, Faculty of Forestry and Environmental Management at the University of New Brunswick, is the Chair and President of the FMF.

The FMF office staff consists of:

Nairn Hay, General Manager;

Phone: (506) 432-7575

Email: Nairn@fundymodelforest.net

Amanda Pieroway, Office Administrator,

Phone: (506) 944-0393

Email: Amanda@fundymodelforest.net



Appendix A

Financial Summary



The following financial statements are unaudited and were prepared by Nairn Hay of Fundy Model Forest Inc.

## Fundy Model Forest Inc.


# March 31, 2017

Contents Statement of Financial Position	Page 19
Statements of Income and Balance Fundy Model Forest Fund	20
Statement of Cash Flow	21
Notes of Financial Statements	22
Schedules of Details of Expenses	23



# Fundy Model Forest Inc. Statement of Financial Position (Unaudited) March 31, 2017

	2017	2016
Assets		
Current Assets		
Cash	\$ 32,322	\$47,129
Accounts Receivable	44,773	41,705
Prepaids	0	657
	\$77,095	\$89,492
Liabilities and Net Assets		
Current Liabilities		
Accounts payable and accrued liabilities	\$12,493	\$7 <i>,</i> 570
Deferred revenue	0	0
	\$12,493	\$7,570
Net Assets		
Fund Balance, Fundy Model Forest	\$64,600	\$81.922
	\$77,093	\$89,492
Approved on behalf of the board:		
Director		
Director		





# Fundy Model Forest Inc. Statement of Income and Fund Balance (Unaudited) March 31, 2017

	Actual 2017	Actual 2016	Budget 2017
Revenue			
Income	\$ <u>272,533</u>	\$210,584	\$356,570
	\$272,533	\$210,584	\$356,570
Program Expenses			
<b>Education and Communications</b>	\$383	\$3,217	\$383
Projects	239,207	195,488	247,783
Working Group Support	<u>687</u>	750	<u>674</u>
	\$240,277	\$199,455	\$248,840
Administrative Expenses			
Salaries and Fringe Benefits	\$38,876	\$42,213	\$38,000
Travel and Training	1,114	816	1,011
Miscellaneous	225	16	225
Office Expenses	<u>9,261</u>	9,160	9,838
	\$49,476	\$53,205	\$49,476
Total Expenses	\$289,753	\$252,660	\$298,316
(Deficiency) Excess of Revenue over Expenses	\$(17,220)	\$(42,076)	\$(58,254)
Fundy Model Forest Fund Balance Beginning of year	\$81,820	\$123,897	\$81,820
Fundy Model Forest Fund Balance End of year	\$64,600	\$81,820	\$23,566

Fundy Model Forest Inc.



# Statement of Cash Flows (Unaudited) March 31, 2017

	201	7	201	.6
Cash Provided By (Used In)				
Operating Activity Working capital from operations Excess Revenue over Expenditures	\$(17,2	220)	\$(42	,076)
Net change in non-cash working capital balances: Accounts Receivable Accounts Payable and Accrued Liabilities Prepaid Expenses Deferred Revenue		067) ,823 657 0	3	7,260 620 3,058 0
Financing Activities				
Investing Activities	\$	0	\$	0
mivesting / letivities	\$	0	\$	0
Increase (Decrease) in Cash	\$ (14,	.807)	\$ (11	L,138)
Cash, beginning of year	\$ 47,	129	\$ 58	,267
Cash, end of year	\$ 32,3	322	\$ 47	,129



# Fundy Model Forest Inc. Notes to Financial Statements (Unaudited) March 31, 2017

### Accounts Receivable

	2017	2016
NB WTF – Final Payment	<b>\$0</b>	\$4,000
NB ETF – Hayward Brook	\$0	\$2,000
Environment Canada – IBoF Forum	\$3,129	\$3,250
Forest Protection Limited	\$35,801	\$25,678
Sustainable Forestry Initiative	\$0	\$5,000
HST refundable	\$5,842	\$977
Accounts Receivable	<u>\$44,773</u>	<u>\$40,728</u>

#### **Bank Indebtedness**

The FMF has a revolving line of credit with Royal Bank of Canada, bearing interest at prime plus 2.4% and limited to \$45,000.



# Fundy Model Forest Inc. Notes to Financial Statements (Unaudited) March 31, 2017

# **Payables and Accruals**

	<u>2017</u>	2016
Trade payables	\$10,357	\$ 5,720
Holdbacks on projects	0	0
Wages payable	2,136	1,845
Audit accrual	0	0
	\$ 12,493	\$ 7,570



# Fundy Model Forest Inc. Details of Expenses (Unaudited) March 31, 2017

### Education and Communications – Schedule 1

	Actual	Actual	Budget
	2017	2016	2017
Communication Coordinator Salary	<b>\$0</b>	\$0	\$0
Communication – Media, Website, Translation	383	3,217	383
Educational Materials and Activities	0	0	0
Media (Video, Radio, Print, Ads, Etc.)	0	0	0
Web Site (Maintenance, Hosting and Upgrades)	0	0	0
Translation	0	0	0
Travel	0	0	0
Special Events/Public Tours	0	0	0
	\$ 383	\$3,217	\$ 383



# Fundy Model Forest Inc. Details of Expenses (Unaudited) March 31, 2017

Projects – Schedule 2

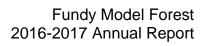
Trojects Stricture 2	Actual	Actual	Budget
	2017	2016	2017
Capturing the Diversity of NB			
Unique Butternut Populations	\$0	\$2,647	\$0
Deer oh Deer	\$2,903	\$0	\$2,903
Outdoor Education	\$0	\$2,034	\$0
Inner Bay of Fundy Salmon	\$4,829	\$0	\$6,000
Tree Canada	\$3,050	\$3,557	\$3,050
Hayward Brook	\$192	\$84,328	\$192
Canadian Model Forest			
Network – HR	\$1,200	\$0	\$1,200
SNB Forest Management Plans	\$300	\$4,804	\$300
Greater Fundy Search and			
Rescue - Infrastructure	\$141,846	\$0	\$149,714
Spruce Budworm Woodlot			
Communication	\$84,887	\$70,402	\$84,424
	\$239,207	\$195,488	\$247,783



# Fundy Model Forest Inc. Details of Expenses (Unaudited) March 31, 2017

Working Group Support – Schedule 3

	Actual	Actual	<b>Budget</b> 2017
	2017	2016	
FMF Meetings	\$ 687	\$ 750	\$ 674
	\$ <b>687</b>	\$ 750	\$ 674





# Fundy Model Forest Inc. Details of Expenses (Unaudited) March 31, 2017

## Administrative Expenses – Schedule 4

	Actual 2017	<b>Actual</b> 2016	Budget 2017
A desirable of European			
Administrative Expenses	å 22 27 <i>c</i>	<b>.</b> 42 242	<b>4 20 000</b>
Salaries and Fringe Benefits	\$ 38,876	\$ 43,213	\$ 38,000
	38,876	43,213	38,000
Travel and Training			
Travel Expenses (all requirements)	<u>1,114</u>	816	1,011
Miscellaneous			
Audit Fees	_	_	_
Liability Insurance	3,658	3,465	3,658
Bank Charges	309	359	320
Miscellaneous	225	16	22 <u>5</u>
Wilsecharicous	4,192	3,840	4,203
Office Expenses			
Office Supplies	278	869	700
Rent and maintenance (office and storage)	47	913	47
Office equipment and maintenance	2,290	1,150	2,290
Telephone	1,584	1,601	1,700
Postage and Courier	197	186	225
Subscriptions and memberships	898	939	898
Subscriptions and memberships	5,294	5,338	5,860
Total Administrative Expenses	\$49,456	\$53,205	\$49,074